

Advanced Test Equipment Rentals www.atecorp.com 800-404-ATEC (2832)

FOR ELECTRICAL SAFETY TESTERS

The separately sold accessories shown here can all be used with the withstanding voltage testers and insulation resistance testers shown in this catalog with the exception of the limiting conditions for each item. Since some of these accessories may not be able to be used with previous types not described in this catalog, please ask your dealer or the manufacturer when conditions are unclear.

- Remote Control Box
- This enables test on and reset operations to be performed by remote control.
- ●RC01-TOS [one-hand operation/dimensions: $200W \times 70H \times 39D$ mm]
- ●RC02-TOS [both-hands operation/dimensions: 330W × 70H × 39D mm]


Accessory cable length: 1.5 m



■DIN Cable DD-3 5P [cable length: 3m (For RC01-TOS, RC02-TOS)]



- ■High-Voltage Test Lead
- ●TL01-TOS [cable length: 1.5 m/max. operating voltage: 5 kV]
- ●TL02-TOS [cable length: 3 m/max. operating voltage: 5 kV]
- ●TL03-TOS [cable length: 1.5 m/max. operating voltage: 10 kV]
- ●TL04-TOS [cable length: 1.5 m/max. operating voltage: 5 kV (for TOS1200, RL01-TOS)]
- ●TL05-TOS [cable length: 1.5 m/max. operating voltage: 5 kV (for TOS7000 series, 149-10A, RL01-TOS)]
- ●TL06-TOS [cable length: 0.5 m/max. operating voltage: 5 kV
- (for parallel connection of TOS9220/9221)] ●TL07-TOS [cable length: 1.5 m/max. operating voltage: 5 kV (for TOS9220/9221)]
- ●TL08-TOS [cable length: 1.5 m/max. operating voltage: 1 kV (for TOS7200)]
- ●HTL-2.5DH [cable length: 1.5 m/max. operating voltage: 10 kV (for 149-10A)]





Please contact your dealer or the manufacturer in cases when electrically insulated gloves, electrically insulated rubber sheets and so forth are required.

- ■High-Voltage Test Probe
 - (mainly for withstanding voltage testers)
 - These are handy probes for use with withstanding voltage testers. These probes employ a design in which all test switches on the probe can be pressed when holding onto the probe by its grip.
- ●HP01A-TOS [cable length: 1.5 m/max. operating voltage: 4 kV AC (RMS), 5 kV DC]
- ●HP02A-TOS [cable length: 3 m/max. operating voltage: 4 kV AC (RMS), 5 kV DC]



- ■Low-Voltage Test Leads (for TOS6100/6200) Test leads with alligator clips are to be used exclusively for earth continuity testing.
- TL11-TOS [cable length: 1.5 m / max.operating current: 30A]



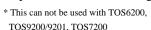
■Low-Voltage Test Probe (for TOS6100/6200) This test probe is to be used exclusively for earth continuity testing. Test on and reset can be performed using the switch

on the probe.

●LTP-2 [cable length: 2 m/ max.operating current: 30A]



- ■Warning Light Unit
 - This warning light unit is used to indicate the status of withstanding voltage testers (test or judgement). This unit can be turned on and off by a 100 V AC input or a make contact signal.





●PL01-TOS

■Buzzer Unit


This buzzer unit is used when the volume obtained with the electronic buzzer incorporated in withstanding voltage testers is not sufficient. This unit can be turned on and off by a $100\ V$ AC input or make contact signal.

* This can not be used with TOS6200, TOS9200/9201, TOS7200

●BZ01-TOS

OPTIONS

FOR ELECTRICAL SAFETY TESTERS



Outlines

- Model TOS1200 Withstanding Voltage Tester Current Calibrator: For calibration of current sensitivity of withstanding voltage testers
- □ Calibration of Leakage Current Detection Sensitivity As a result of containing an internal test load resistor, the TOS1200 enables switching of ammeter sensitivity and load resistance values automatically for easy calibration of the sensitivity of leakage current detection.
- □ Direct Reading of Error from Error Display Scale The main scale consists of an error display scale ranging from -10% to +10% around a central full scale value. Thus, if the leakage current detection sensitivity of the withstanding voltage tester is a value of 1, 2 and 5 steps or 1, 2, 4 and 8 steps, the error can be read directly from the scale. The auxiliary scale consists of a ratio display scale in which the full scale value is taken to be 1.1, thereby enabling accommodation of values outside the range of the main scale.
- ☐ Ammeter Ranges

The ranges of the ammeter consist of 0.5, 1, 2, 5, 10, 20, 50 and 100 mA, and values equal to 0.8 times those values can be set. This is convenient for withstanding voltage testers of the type in which leakage current detection sensitivity is set digitally (1, 2, 4 and 8 steps).

□Eliminates Need for Power Supply The TOS1200 offers outstanding portability since it does not require a power supply.

□AC/DC Selection Switch

Specifications

Measuring Function Measurement of current values and error (%) for AC (50/60 Hz) and DC at

a test voltage of 1000 V

8 ranges consisting of 0.5/1/2/5/10/20/ Measuring Ranges

50/100 mA along with values equal to 0.8 times the values of those ranges

(for 1, 2, 4 and 8 steps)

Ammeter Scale Main scale: Direct-reading error

display scale over a range of ±10% of

the above full scale values

Auxiliary scale: Ratio scale of 0 to 1.1 times the above full scale values (equivalent to 0% display of main scale

when the ratio is equal to 1)

Main scale: ±1% of reading

Auxiliary scale: ±3% of full scale value DC/AC(sine wave rms value

calibration of mean value response)

Load Resistance

Ammeter Accuracy

Ammeter Indication

Range[mA]	Resistance[k Ω]	
0.5	2000	
1	1000	
2	500	
5	200	

	Range[mA]	Resistance[kΩ]
	10	100
	20	50
	50	20
1	100	10

Allowed Input Time

0.5/1/2/5 mA ranges: Continuous 10/20/50/100 mA ranges: 60 sec. Max. 1/3 of duty cycle

Dimensions (MAX)

 $134W \times 164H \times 270D~mm$ $(140W \times 189H \times 320D \text{ mm})$

Weight approx. 3.5 kg

TL04-TOS high-voltage test lead: 1 Accessories