
Advanced Test Equipment Rentals www.atecorp.com 800-404-ATEC (2832)

MICROWAVE COMPONENTS

/Inritsu

POWER SENSORS MA2400A/B Series

10 MHz to 50 GHz



The MA2400A/B Series Power Sensors consist of MA247XA Series Power Sensors, MA246XA/B Series Power Sensors, MA248XA Series Universal Power Sensors, MA242XA/B Series Thermal Power Sensors, and MA244XA Series High Accuracy Power Sensors. These units are broadband microwave measurement components. All models except the MA246XA/B Series Power Sensors, are used with the ML2430A Series Power Meters. The MA246XA/B Series Power Sensors are used only with the ML2400A Series Power Meter.

Features

- 10 MHz to 50 GHz range
- N, K, and V type RF connectors
- 90 dB dynamic range provides stable power readings to -70 dBm • MA244XA Series High Accuracy Power Sensors contain an addi-
- tional matching circuit to improve return loss performance • MA242XA/B Series Thermal Power Sensors provide measuring
- speeds to 4 ms rise and fall times in addition to exceptional return loss performance
- MA246XB power sensors have fast 1 millisecond rise and fall times needed for CDMA measurements
- MA248XA Universal sensors measure average power of modulated signals such as W-CDMA, multi-tone, etc.
- All MA2400A/B Series Power Sensors contain internal EEPROMs. for storage of calibration data as a function of frequency, power, and temperature. This allows the power meter to interpolate and correct readings automatically

Fast thermal sensors

Anritsu's thermal sensors provide excellent power measurement accuracy over 50 dB of dynamic range with more speed than any other thermal sensor available (see fig. 1). Thermal sensors use Seebeck elements where the combined effect of a thermal gradient and charge migration between dissimilar metals gives a true reading of average power on any incident waveform. Anritsu thermal sensors have class-leading SWR and built in EEPROM with calibration factor and linearity correction data. This results in assured accuracy when measuring any signal. Anritsu's fast thermal power sensors improve sensor rise time and fall time to less than 4.0ms- an order of magnitude faster than previous thermal sensors. Settled power measurements are now 10 times faster; that means re-. duced test time.

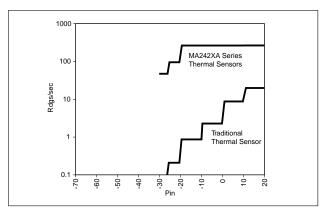


Fig. 1 Fast Thermal Sensors

Standard diode sensors

Diode sensors have greater speed, sensitivity and dynamic range than thermal sensors (see fig. 2). All Anritsu diode sensors use a dual diode architecture that gives improved sensitivity and dynamic range over single diode architectures. The MA2470A Series Power Sensors 90 dB dynamic range is both fast and accurate. Linearity is better than 1.8%, typically < 1.0% through 18 GHz.

MA2470A power sensors offer an ideal combination of speed and dynamic range for general purpose power measurements. A single sensor replaces the two sensors that were previously required with sensors limited to 50 dB dynamic range.

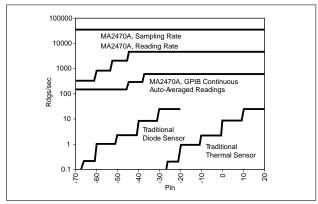


Fig. 2 Standard Diode Sensors

High accuracy diode sensors

The Anritsu MA2440A series high-accuracy diode sensors have a built in 3 dB attenuator to minimize input SWR. They are used where the best measurement accuracy is required over a large dynamic range, for example when measuring amplifiers. High accuracy diode sensors have a dynamic range of 87 dB compared to the 90 dB of standard diode sensors.

Fast diode sensors

The MA2460A fast diode sensors from Anritsu have a rise time of 0.6 µs. This, together with a sensor video bandwidth of 1.25 MHz, makes them the ideal solution for power measurements on N-CDMA (IS-95) signals. The MA2460 sensors must be used with the ML2407/08A power meter. This combination of meter and sensor provides fast signal processing and sampling speeds. Average power, peak power and crest factor on N-CDMA signals can be measured and displayed. The MA2460 are dual diode sensors that deliver a greater-than 80 dB dynamic range, which makes them suitable for both open- and closed-loop power-control testing. The sensors internal AC detection circuitry gives a guaranteed noise floor of -60 dBm with typical performance to -70 dBm, even when measuring CDMA signals.

Pulses down to 1 μ s can also be captured and displayed, thanks to the sensor rise time of 0.6 μ s. In profile mode the ML2407A meter can be used to measure average power across narrow pulses, an increasingly common test method for amplifiers in digitally modulated systems.

Universal power sensors

The new MA2480A series Universal Power Sensors will measure any modulated or multi-tone signal, thanks to a patented sensor architecture with three diode pairs (see fig. 3). Universal power sensors deliver over 80 dB of dynamic range with speed and accuracy. Average power measurements on WCDMA signals can now be made without the need for special power meters. Universal sensors are also ideal for power measurements on other digitally modulated carriers such as HDTV, DAB or QAM modulated radio links.

Universal power sensors are also ideal for applications where multiple signals are present, such as intermodulation measurements and satellite multi carrier power loading measurements.

Anritsu universal power sensors have a unique additional capability for performing as a standard diode sensor for CW measurements. In this mode the fast response of diode sensors is maintained across the full dynamic range of the sensor, meaning that for the majority of users it is the only sensor that they will ever need – a truly Universal Power Sensor.

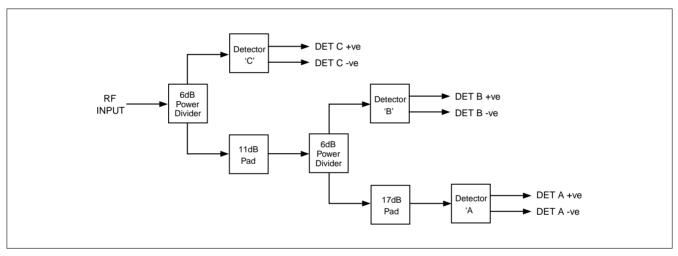


Fig. 3 Universal Power Sensor

Specifications

Model	Frequency range	Dynamic range (dBm)	SWR	Rise time*1 (ms)	Sensor linearity	RF connector*2
Standard diode	sensors					
MA2472B	10 MHz - 18 GHz		<1.17; 10 - 150 MHz (MA2472B only) <1.90; 10 - 50 MHz	<0.004	1.8%, <18 GHz 2.5%, <40 GHz 3.5%, <50 GHz	N (m)
MA2473A	10 MHz - 32 GHz		<1.17; 50 - 150 MHz <1.12; 0.15 - 2 GHz <1.22; 2 - 12.4 GHz			K (m)
MA2474A	10 MHz - 40 GHz		<1.25; 12.4 - 18 GHz <1.35; 18 - 32 GHz			K (m)
MA2475A	10 MHz - 50 GHz		<1.50; 32 - 40 GHz <1.63; 40 - 50 GHz			V (m)
Fast thermal ser	nsors					
MA2421B	0.1 MHz - 18 GHz	−30 to +20	<1.10; 0.1 MHz - 2 GHz <1.15; 2 - 12.4 GHz <1.20; 12.4 - 18 GHz	<4.0	1.3%, <18 GHz 1.5%, <40 GHz 1.8%, <50 GHz	N (m)
MA2422B	10 MHz - 18 GHz		<1.90; 10 - 50 MHz <1.17; 50 - 150 MHz			N (m)
MA2423B	10 MHz - 32 GHz		<1.10; 0.15 - 2 GHz <1.15; 2 - 12.4 GHz			K (m)
MA2424B	10 MHz - 40 GHz		<1.20; 12.4 - 18 GHz <1.25; 18 - 32 GHz <1.30; 32 - 40 GHz			K (m)
MA2425B	10 MHz - 50 GHz		<1.40; 40 - 50 GHz			V (m)
High accuracy d	liode sensors					
MA2442B	10 MHz - 18 GHz	−67 to +20	<1.17; 10 -150 MHz (MA2442B only) <1.90; 10 - 50 MHz <1.17; 50 - 150 MHz	<0.004	1.8%, <18 GHz 2.5%, <40 GHz 3.5%, <50 GHz	N (m)
MA2444A	10 MHz - 40 GHz		<1.08; 0.15 - 2 GHz <1.16; 2 - 12.4 GHz <1.21; 12.4 - 18 GHz			K (m)
MA2445A	10 MHz - 50 GHz		<1.29; 18 - 32 GHz <1.44; 32 - 40 GHz <1.50; 40 - 50 GHz			V (m)
Fast diode sense	ors					
MA2468A*3	10 MHz - 6 GHz	-60 to +20	<1.90; 10 - 50 MHz <1.17; 50 - 150 MHz <1.12; 0.15 - 2 GHz <0.0006	<0.0006	1.8%	N (m)
MA2469B*3	10 MHz - 18 GHz		<1.22; 2 - 12.4 GHz <1.25; 12.4 - 18 GHz	\0.0000		
Universal power	sensors	•				
MA2481B	10 MHz - 6 GHz	-60 to +20	< 1.17; 10 - 150 MHz < 1.12; 0.15 - 2 GHz < 1.22; 2 - 12.4 GHz < 1.25: 12.4 - 18 GHz	<0.004 (with option	10 MHz to 6GHz 3% -60 to +20 dBm 6 to 18 GHz 3% -60 to 0 dBm 3.5% 0 to +20 dBm (1.8% CW with option 1)	N (m)
MA2482A	10 MHz - 18 GHz			1 only)		
MA2480/01	Adds fast CW mode to	Universal Power Se	ensors for high speed measurements of CW	signal plus TDI	MA and pulse measure	ments.

Temperature range: +25°C ±5℃

Ordering information
Please specify model/order number, name, and quantity when ordering.

Model/Order No.	Name
	Thermal Sensor
MA2421A	0.1 MHz to 18 GHz
MA2422B	10 MHz to 18 GHz
MA2423B	10 MHz to 32 GHz
MA2424B	10 MHz to 40 GHz
MA2425B	10 MHz to 50 GHz
	High Accuracy Sensor
MA2442A	10 MHz to 18 GHz
MA2444A	10 MHz to 40 GHz
MA2445A	10 MHz to 50 GHz
	Fast Diode Sensor
MA2468A	10 MHz to 6 GHz
MA2469B	10 MHz to 18 GHz

Model/Order No.	Name		
	Power Sensor		
MA2472A	10 MHz to 18 GHz		
MA2473A	10 MHz to 32 GHz		
MA2474A	10 MHz to 40 GHz		
MA2475A	10 MHz to 50 GHz		
MA2481B	Universal Power Sensor, 10 MHz to 6 GHz		
MA2482A	Universal Power Sensor, 10 MHz to 18 GHz		
MA2480/01	Option 1, Universal Power Sensor CW Option		
MA2400/98	Z540/Guide 25 Calibration		
MA2400/99	Premium Calibration		
MA2497A	Agilent (HP) Sensor adapter		
MA2499B	Anritsu Sensor 10 to 12 pin Adapter		

^{*1: 0.0} dBm, room temperature.
*2: Each MA2400A/B series sensor incorporates precision RF connectors with hexagon coupling nut for attachment by industry standard torque wrench.
*3: MA2460A/B Fast Diode Sensors must be used with ML2407/08A Power Meters for NCDMA and Fast Pulse measurements.